

SQUALO35 / SUBLOCK

FEATURES

- · HEAVY DUTY
- REGENERATIVE TURBINE
- INTEGRATED PRESSURE REGULATOR
- BUILT-IN NON RETURN VALVE

SQUALO35 is the first submersible pump for AdBlue® to have been especially developed and tested for distribution systems. A centrifugal pump fitted with a turbine regenerator with non-return valve and a built-in innovative pressure regulation system that optimises flow rate performance levels. Consistent flow rate and accuracy during delivery dramatically reduce energy consumption levels. The compact size and special pump design make for easy installation and near complete emptying of the intended installation tank.

SUBLOCK is guaranteed IP55 on the top and is made of advanced technopolymer, with the exeption for other parts that need extra robustness that are stainless steel. It integrates an anti-syphon system.

Moreover, it represents the safest way to fix the SQUALO35 pump and related items to the tank. A practical pump hanging system that helps to prevent any transport damage to the tank, as it avoids impacts caused by movements or vibrations.

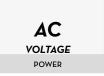
It has been engineered to be fully compatible with most tanks available on the market.

PERFORMANCE

JP TO

35 L/MIN

FLOW RATE









Junction Cap for hose and cables SQUALO35-on-tank connection:

- delivery hose
- power
- · level indicator
- · flow meter

SUBLOCK





	FI

PACKAGING							
CODE	WE	IGHT	PACKAGING				
CODE	KG	LBS	мм	INCH	PEZZI/BOX		
F00206020	7	15,4	510X240X150	20X9,4X5,6	1		
F00206A00	0 8,5 18		400X290X250	15,7X11,4X9,8	1		

















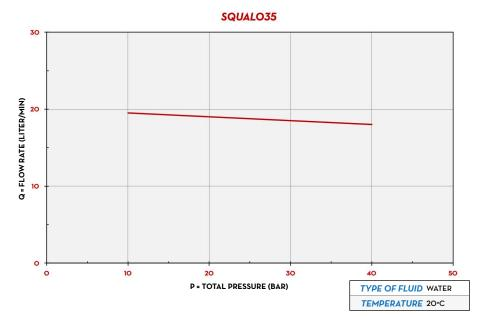








CHART



IN THE BOX

- · SQUALO35
- KIT SQUALO35 SUBLOCK
- INSTRUCTION MANUAL

DETAILS

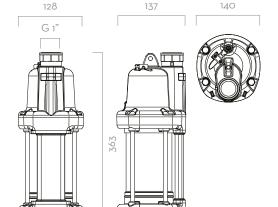




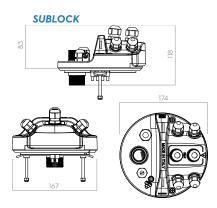




DIMENSIONS



SQUALO35



MATERIALS

- BODY: STAINLESS STEEL/TECHNOPOLYMER
- TURBINE: TECHNOPOLYMER

Dimensions	expressed	in	millimeter	S
------------	-----------	----	------------	---

	TECHNICAL DATA										
	0005	DESCRIPTION	. FLUIDS	WORKING PRESSURE	FLOW RATE		VOLTAGE		DE A D L EVEL	POWER CORD	
	CODE	DESCRIPTION	TYPE		SURE	L/MIN	GPM	AC V/HZ DC V	WATT	DEAD LEVEL	LENGHT
	F00206020	SQUALO35 230/50 TIMER	(Ad) W	1,8 BAR	27 PSI	35	7,7	230/50	560	30 MM	5 M
NEW	F00206A00	KIT SQUALO35 SUBLOCK 230/50-60HZ TIMER	Ad W	1,8 BAR	27 PSI	35	7,7	230/50	560	30 MM	5 M